

# Mammography screening and cancer registration in Tyrol/Austria

PD Dr. Willi Oberaigner, Innsbruck

Dep. Clin. Epidemiology, TILAK, Innsbruck

Dep. Public Health und HTA, UMIT, Hall i.T.

→ www.iet.at

ROES 2013

## Contents

- Tumour Registry of Tyrol/Austria → TRT
- Evaluation of Mammography Screening Project in Tyrol/Austria
   → MST
- Data Flow
- Selected results
- Data quality aspects
  - Completeness
  - Comparability
  - Timeliness
- Conclusions



### Cancer registration in Austria

- Nationwide/regional registries
  - Nationwide cancer registry run by Stat. AU since 1969
  - Regional registries in states of
    - Vorarlberg: 1981
    - Salzburg: 1985
    - Tyrol: 1986
    - Carinthia: 1988

#### Legal basis

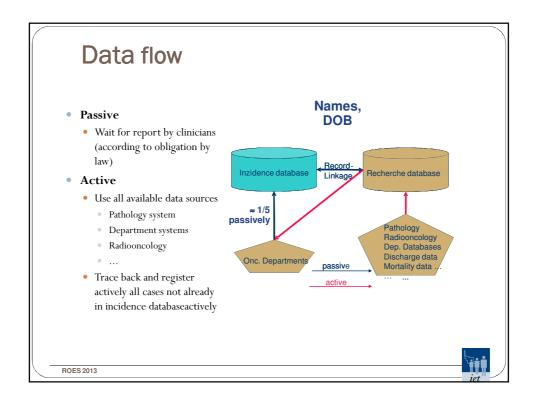
- Österr. Krebsstatistikgesetz 1969/1978:
   obligation for hospital to document every cancer case
- Individual solution for every regional registry



#### TRT: Basics, Aims

- TRT is an epidemiological registry
  - No follow up data (except life status)
  - No detailed clinical data up to now
- Aim of TRT: register ALL cancer cases in population of Tyrol and analyse by
  - Incidence, mortality
  - Survival
  - Secular time trend
  - Geographical distribution

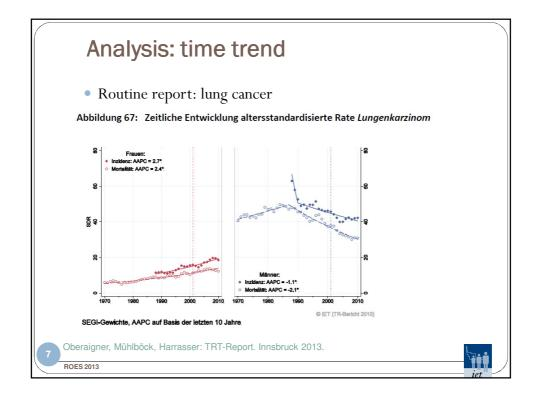


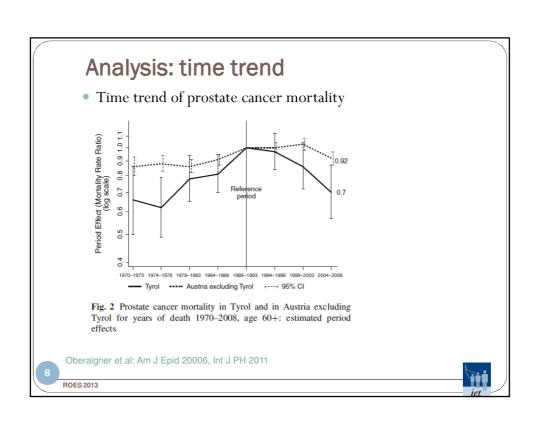


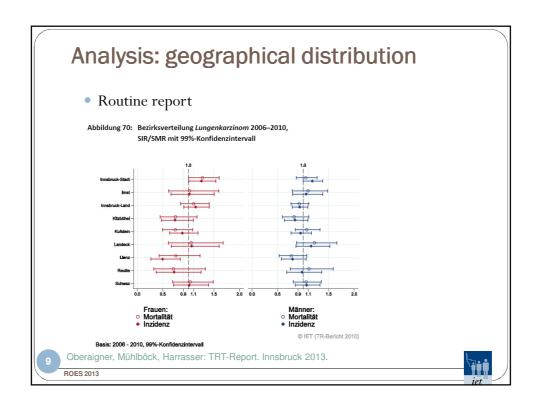
#### **Numbers**

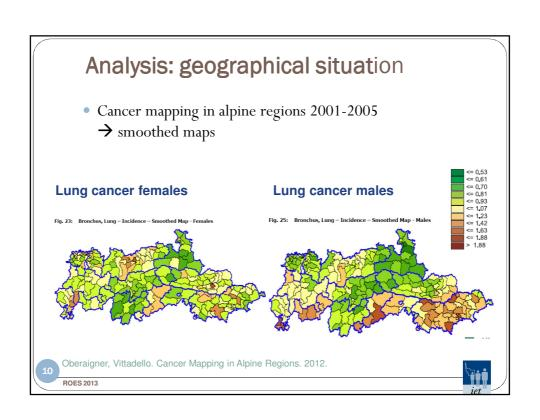
- Number patients: ≈ 92 500
- Number cancers (invasive and in situ):  $\approx 104~000$
- Proportion of patients with multiple cancer: 10.6%
  - However: definition of multiple cancer (international rules)
  - → Examples of Analyses

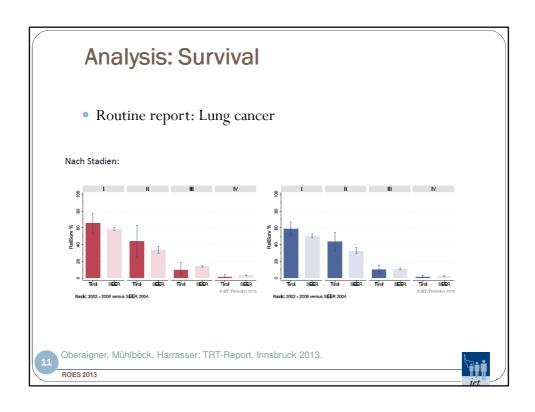


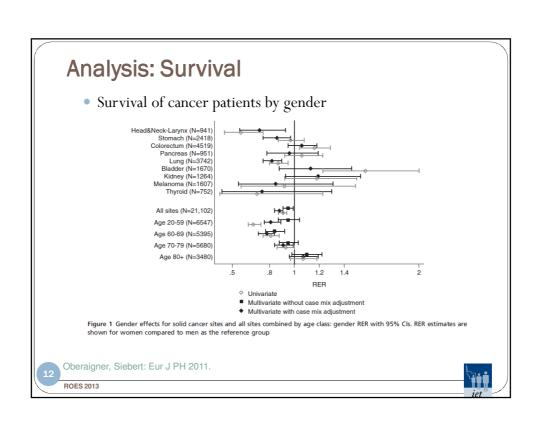


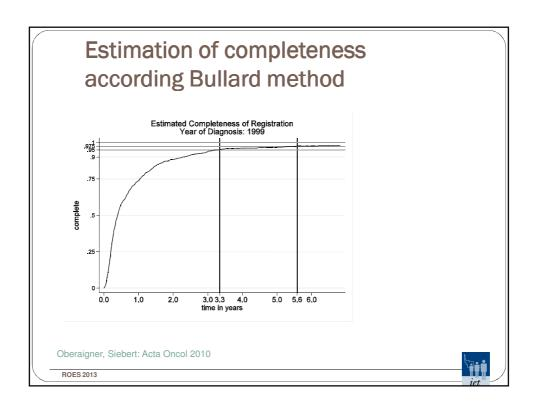


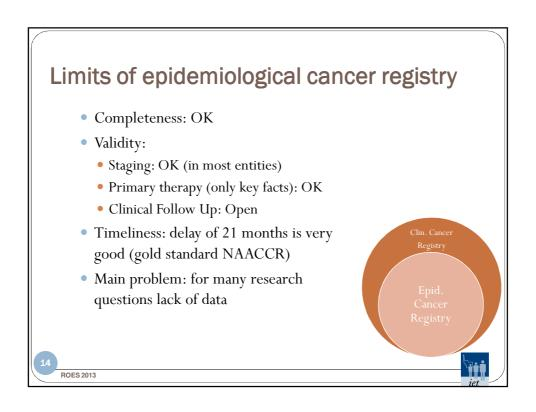












# Mammography Screening Program Tyrol (MST)

Aim: Evaluation of MST according EU Guidelines

15

**ROES 2013** 

### History in Tyrol

1990: Start of Spontaneous Mammography Screening

1998: Working Group for Early Breast Cancer Detection for Tyrol

2005: Expert Panel "Mammography Screening": Design of an organised mammography screening program

June 2007: Start of Pilot Program June 2008: Complete Rollout

Full Screening Database since June 2007

Evaluation and publication since June 2007  $\rightarrow$ 

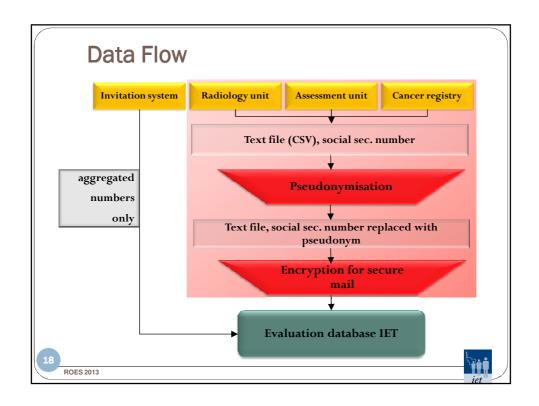
16

Oberaigner et al: BMC PH Feb 2011, Oberaigner et al: BMC PH Aug 2011

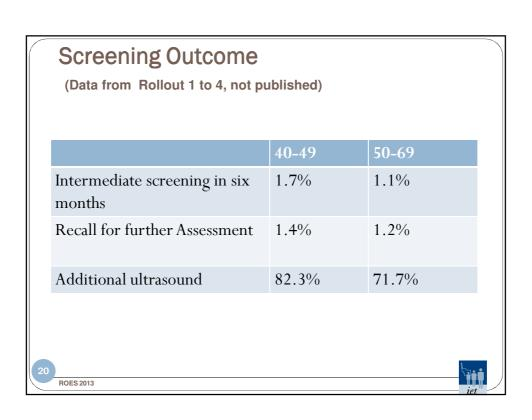


## Characteristics of Tyrol program


- > Smart change of spontaneous screening program
- > Target population: all women aged 40-69 with social insurance
- Written personal invitation
- Free choice of appointment
- > Screening interval:
  - 40-59: one year
  - > 60-69: two years
- Adjunct ultrasound
- No double reading
- > No minimum caseload
- > 22 screening units (13 private practice)
- 9 assessment units (hospitals)
- > Evaluation following EU guidelines



Invitation System (Data from Rollout 1 to 4, no			
	40-49	50-69	
Number invitations	221,316	245,042	
Number invited women	73,330	100,060	
Coverage of target population	97.8%		
Participation rate (One year)	38.8%	34.8%	
Participation rate (Two years)	60.5%	53.1%	
9 ROES 2013			



(Data from Rollout 1 to 4, not published)			
	40-49	50-69	
Biopsy rate [1000 screens]	6.9	7.8	
Cancer Detection rate [1000 screens]	2.2	4.2	
Proportion in situ	12.7%	12.0%	
Ratio Screening Detected Cancer Rate / BIR	1.8	2.0	
PPV Assessment	15.9	33.5	
PPV Biopsy	30.6	52.8	



#### Discussion: Data privacy, data flow

- TRT
  - Identification of patient → very sensitive
    - → record linkage must be done very carefully!!
  - Maybe changing in future
  - Att: pseudonymised registry in Germany causes extra costs (≈+30%)
  - Much of documentation done by registry personnel

- MST
  - Pseudonymised data

Documentation done in radiology units

23

ROES 2013



- TRT
  - Few variables
  - Mostly expertise of registry
  - Some problems in staging
  - Well established routines of datachecks (network of cancer registries)
  - Education: mostly registry personnel

- MST
  - Few variables
  - Data entry personnel is not directly involved in evaluation
  - Plausibility rules versus few data (redundancy)
  - Education!!

Use of international standards!!





#### Discussion: completeness

- TRT
  - Completeness of cancer registry is key issue → expertise in registry
  - Bullard method → 97%

#### MST

- Completeness in responsability of radiology units (minimum number per unit/radiologist)
- Few formal checks

25

ROES 2013



#### Discussion: Timeliness

- TRT
  - Time lag of 21 months
  - From an international perpective very good (Gold Standard acc. NAACCR)
- MST
  - Data ready for quality reports in 4 weeks after end of quarter (of year)
  - Final checks when publication data are fixed, needs much time!!

26



#### Conclusions

- PRO's

  Clinical
  CR

  Epid.
  Cancer
  Registry
- Technical problems not really complicated
- Legal and organisational problems relevant, motivation, education
- Use International standards
- Main problem is data quality, mainly if multiple sources (multicenter trials)
- Cancer registry: transition from epidemiological to patient oriented registry (additional costs!!!)
- Mammography system: transition to Austrian wide system with some expected problems

